



IP65 Plastic Control Boxes

Control boxes with emergency stop switches available



YB YB Series Plastic Control Boxes

Plastic control boxes with IP65 protection.
Also available with YW series emergency stop switches.





See website for details on approvals and standards.

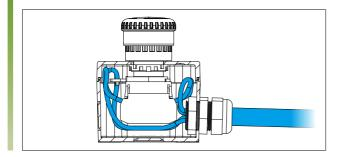
Mounting holes are located on the sides so that the box can be mounted without opening the box cover.



By installing APEM's QH series indicator, the user can intuitively see the operating status of the switch.



Efficient wiring space inside the control box.



YB Series Control Boxes

Package quantity: 1

Box size	No. of mounting holes	Mounting hole specifications	Cover color (*1)	Part No. (Ordering No.)
76mm	1	ø22	yellow	YB1W-111Y
			light beige	YB1W-111Z

*(1) Yellow: Munsell 2.5Y8/10 approx. Light beige: Munsell 5Y7/1 approx. Box base color: Black (Munsell N1.5 approx.)

Control box with emergency stop switch (box size: 76mm, cover color: yellow, button color: red)

Package quantity	<i>ı</i> · 1	

Cwitch Charifications	Contact	Part No.		
Switch Specifications	configuration	No nameplate.	With nameplate "EMERGENCY STOP	
	1NC	YB1W-YW1B-V4E01R-Y0	YB1W-YW1B-V4E01R-Y1	
	2NC	YB1W-YW1B-V4E02R-Y0	YB1W-YW1B-V4E02R-Y1	
YW Series	3NC	YB1W-YW1B-V4E03R-Y0	YB1W-YW1B-V4E03R-Y1	
Emergency Stop Switch	1NO-1NC	YB1W-YW1B-V4E11R-Y0	YB1W-YW1B-V4E11R-Y1	
	1NO-2NC	YB1W-YW1B-V4E12R-Y0	YB1W-YW1B-V4E12R-Y1	
	2NO-1NC	YB1W-YW1B-V4E21R-Y0	YB1W-YW1B-V4E21R-Y1	

Performance specifications (*1)

Applicable standards	IEC60529, GB/T 14048.5			
Applicable standards	(control boxes with switches only)			
Operating temperature	-25 to +60°C			
Storage temperature	-40 to +80°C			
Relative humidity	95%RH max			
Protective structure	IP65 (when installed with compatible models)			
Electric shock protection	Class II			
Material	Box cover / Box base: Polycarbonate			
iviateriai	Box cover mounting screws: Iron (zinc plated)			
Applicable models	YW/HW/TW/XW series switches and pilot lights (IDEC) (*2)			
Weight (approx.)	100g (YB1W-111Y box only)			

- *1) The specifications on the left are for enclosures. For switches/pilot lights, refer to the specifications of each unit.
- *2) Choose switches/pilot lights and accessories which match the mounting hole centers, effective depth behind the cover, and the thickness of the cover where switches/pilot lights are installed (2.5 mm).

Accessories

Name and Shape	Specifications	Part No.	Package quantity	Remarks
ø22 Switch guard for EMO	Material: Polyamide resin (PA6) Protective structure: IP65 (IEC 60529) SEMI S2 compliant	HW9Z-KG3	1	35 (0.4) 7 (0.4) 8 (2.2)

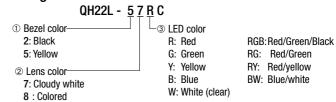
• Be sure to select accessories by referring to the specifications of the plastic box, switches, and accessories.

APEM Products (QH series indicator)

Name and Shape	Specifications	Part No.	Package quantity	Remarks
QH Series Indicators	Operating voltage: 12 to 24V DC Operating current: 4.2mA to 20mA Protective structure: IP67	QH22L-①②③C	1	2.00 [0.079] 5.50 [0.217] 5.50 [0.217] 65.00 [0.197]

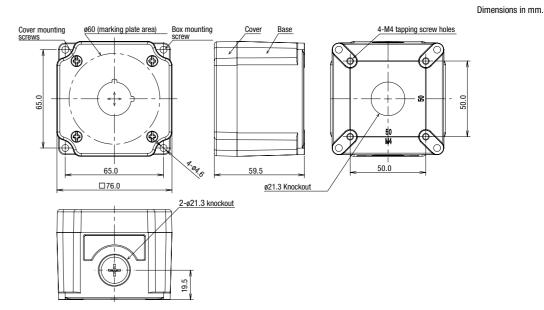
- Specify a designation code in place of ①②③ in the Part No. Code: ① Bezel color ② Lens color ③ LED color
- Only yellow can be used with the emergency stop switch. Refer to the APEM website for instructions.

QH series indicator part number configuration



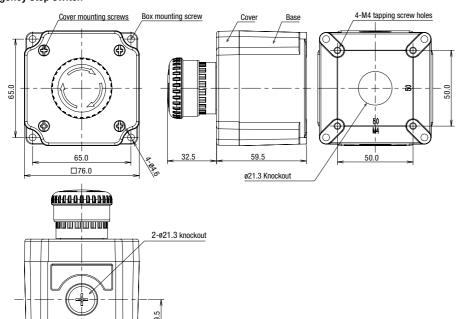
Dimensions

Box

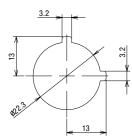


Dimensions

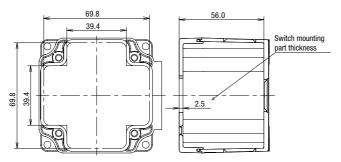
YW Series with emergency stop switch



Mounting hole dimensions



Internal dimensions



Dimensions in mm.

Safety Precautions

Be sure to turn off the power before installation, removal, wiring, maintenance and inspection. Failure to turn power off may cause electrical shocks or fire hazard.

Instructions

For details on mounting and wiring, see the instruction manual from the below URL.

URL: https://product.idec.com/?product=YB1W







30 COMPANIES



75 YEARS OF EXPERIENCE



3,780 EMPLOYEES WORLDWIDE



100 000 + REFERENCES

EMEA SALES & CUSTOMER SUPPORT

Contact our safety specialists at eu.support@idec.com

BENELUX

Belgicastraat 7/1 1930 ZAVENTEM Belgium BEL: (+32) 27 25 05 00 NL: (+31) (70) 799 91 51 be.sales@apem.com

FRANCE

55, avenue Edouard Herriot BP1 82303 CAUSSADE Cedex (+33) 5 63 93 14 98 fr.commercial@apem.com

GERMANY

Gewerbehof Giesing Paulsdorfferstr. 34, 2. OG D-81549 MUNICH MUNICH: (+49) 89 45 99 11 0 HAMBURG: (+49) 40 253054 0 de.info@apem.com

ITALY

Via Marconi 147G 12030 MARENE (CN) (+39) 0172 74 3170 apem.italia@apem.com

SWEDEN

Torshamnsgatan 39 S-16440 KISTA (+46) 8 626 38 00 se.info@apem.com

UNITED KINGDOM

Drakes Drive LONG CRENDON, Bucks HP18 9BA England (+44) 1 844 202400 uk.sales@apem.com

idec-emea.com

To receive our latest news, subscribe to our bimonthly newsletter:



